

# INDIAN SCHOOL AL WADI AL KABIR

Class: XII Work Experience	Department: Computer Science	Date of submission: 10/05/2020
Worksheet No: 1	Topic: Getting started with Scratch	Note: Refer notes & online videos

### I. Answer the following.

- a. What is Scratch?
- b. Why is Scratch popular among all age groups?
- c. Who developed Scratch?
- d. Name the versions of Scratch?
- e. Write the steps to download Scratch 2.0 in windows?

### II. Fill in the blanks.

a. Scratch is a				
b. Scratch projects are made up of objects called				
c. You can change how a sprite looks by giving it a different				
d. The	is where you see your characters come to	o life.		
e. All the sprites created can be seen in area.				
f	controls the action of sprites.			


## III. Write codes for the output given below.

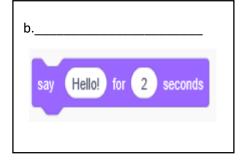


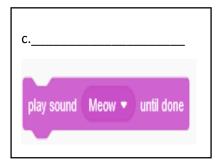
### IV. <u>Define the following terms of Scratch.</u>

- a. Green Flag.
- b. Stage.
- c. Backdrop.
- d. Costume.
- e. Sprite.

### V. Identify and name the category of blocks given below.









### VI. Application oriented question.

Sam wants to create a story, using the characters given below.



- a. Can you suggest the block which can apply movement animation for his characters?
- b. If any character reaches to the edge of the stage how can he return it back to the original position.
- c. How can he apply sound to the characters?

